What are we going to do tonight, Brain?

Rana Adhikari for the LSC's AIC WG and the Caltech ph237 class the same thing we do every night, Pinky....

GWADW 2010 Rana Adhikari Enhancing the 2nd generation interferometers TRY AND TAKE

G1000524-v1



LIGO 2.5 Strawman Design Hiro Yamamoto / LIGO Lab

- January 9~11, 2012 @ Caltech, 40 attendees
 - » https://nodus.ligo.caltech.edu:30889/wiki/doku.php?id=strawman
- Why : To work toward adopting a baseline for the next generation LIGO detector. Our goal will be to have a baseline and then a backup to this baseline. We will fallback to the backup if future calculations or experiments demand it. Our subsidiary goal will be to understand better how much R&D will need to be done for each of the options explored and to prepare the groundwork for a followup meeting in spring where we may change everything.

LIGO-G1200067 JGW-G1200831

LIGO 2.5 Strawman Design

bKAGRA



Attendees

Koji Arai, Jan Harms, Jim Hough, Rai Weiss, Zach Korth Matt Evans, Iain Martin, John Miller, Stefan Hild, Yanbei Chen, Patrick Kwee, Lisa Barsotti, Sheila Rowan, Haixing Miao, Valera Frolov, Rana Adhikari, David Ottaway, Andreas Freise, Eric Gustafson, Stefan Ballmer, Hiro Yamamoto, Giles Hammond, Warren Johnson, Peter Fritschel, Norna Robertson, David McClelland, Ludovico Carbone, Alastair Heptonstall, Jenne Driggers, Jamie Rollins, Alan Weinstein, Aidan Brooks, Eric Quintero, Frank Seifert, GariLynn Billingsley, Mindy Jacobson, Tara Chalermsongsak, Bill Kells, Stan Whitcomb, Christian Ott

LIGO-G1200067 JGW-G1200831



Basic vision

- Is this 2.5 generation or 3, no consensus!!!
- After GW signals are detected by some IFOs
 » 2020-2022
- Use existing LIGO facilities with minimal upgrade
 » Modify BSC for cryogenic operation
- ~ a few hundred million \$s
- Final design will accommodate the detected GW signal
- Start now because histories indicate that it takes ~10 years from the first discussion to the start of the actual funding and construction.



Three Commandos

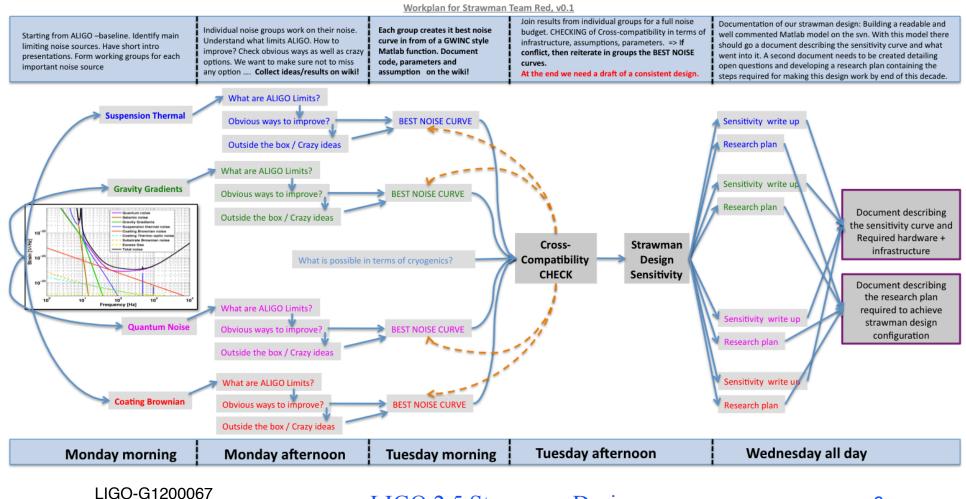
- Red Team (Stefan Hild)
- Green Team (Stefan Ballmer)
- Blue Team (Rana Adhikari)
- Do whatever you like with a few common assumptions
 - » Optical Properties of Silicon
 - » Temperature Dependence of the Young's Modulus of Silicon
 - » Building blocks for future detectors: Silicon test masses and 1550 nm laser light
 - The quest for inexpensive, compact, low phase noise laser sources for fiber optic sensing applications Phase noise performance comparison of COTS, specifically Nd:YAG lasers, Er-doped fiber lasers, external cavity semiconductor lasers, and semiconductor DFB lasers (for 1550nm).
 - » Temperature Dependence of the Thermal Conductivity of Silicon
 - » Temperature Dependence of the Thermo-Optic Coefficient of Silicon

JGW-G1200007



JGW-G1200831

RED team (Stefan Hild)

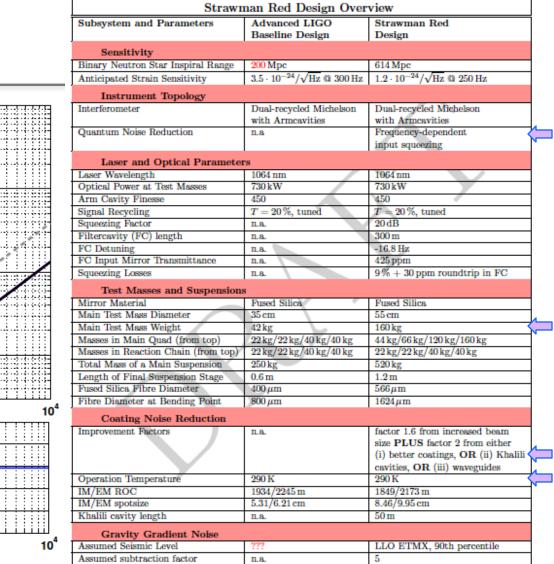


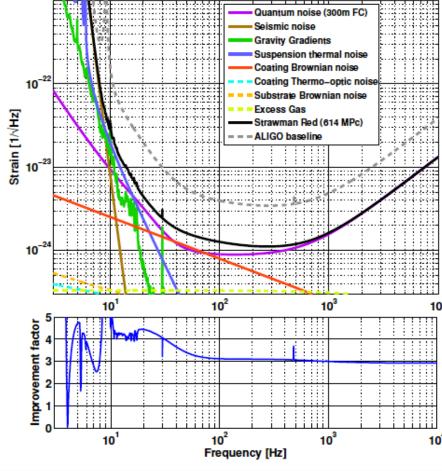
LIGO 2.5 Strawman Design



Red team

Overview





Stefan Hild



GREEN team (Stefan Ballmer)

General considerations

- Thermal noise is the gorilla in the room
- We looked at
 - Low risk options if we have no TN
 - Required research for TN improvement
- No full ready design
 - But many ideas

Stefan Ballmer*. Koji Arai, Haixing Miao, David Ottaway, Rich Mittleman, Jim Lough, Antonio Perreca, Gregg Harry, Jeff Kissel, Giacomo Ciani, Riccardo DeSalvo, Sam Waldman, Guido Mueller, Vuk Mandic, Zach Korth, Rich Abbott, Keita Kawabe

2

,,,,,,

Explored so far

- 1) LG feasibility
- 2) Coating options
- 3) GWINC design for
 - NO thermal noise improvements
 - 2.5x thermal noise improvements
- 4) Squeezing integration
- 5) Seismic improvements / implications
- 6) Cryogenics







- Three beams? 3x in Area! (another x1.7 in TN)
- Polish 3 spherical dents on one large optic

General Ideas on improving Thermal noise

- Effectively 3 IFOs...
- ... but optical combining possible (cheaper)
- ASC for free!

LIGO-G1200067 JGW-G1200831

LIGO 2.5 Strawma

• Of course there is also the delay line...

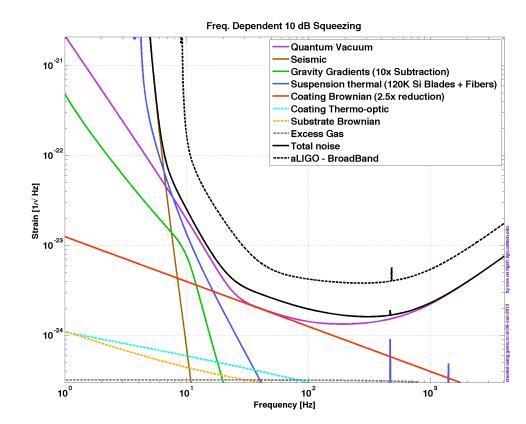


BLUE Team (Rana Adhkari)

- Blue One) Core Optics (Billingsley, Brooks, Gustafson, Kells, Miller, Route, Torrie, Yamamoto)
- Blue Two) Coatings (a-Si, GaAs, GaP) (Adhikari, Chen) & 1550 laser operation (Frolov, Miller, Slagmolen) & ALS (Gustafson, Slagmolen, Miller)
- Blue Three) Seismic / Newtonian Noise estimate for LLO/ LHO (Coughlin, Schofield, Evans, Lantz, Driggers)
- Blue Four) Input Squeezing Filter Cavity (Miao, Evans, Kokeyama)
- Blue Five) Suspension Options (1 = 300K silica, 2a = 120K Si, 2b = 18K Si) (Robertson, Torrie, Smith, Heptonstall, Johnson)



- 150 kg Silicon Mirrors
- AIAs / GaAs coatings
- Laser wavelength \rightarrow 1560 nm
- Laser power increase to get 3 MW arm power.
- Silicon fibers
- Silicon blades on the PUM
- 10 dB Squeezing injection
- 100 m filter cavity for frequency dep. squeeze angle rotation
- 10x Newtonian noise subtraction (5-20 Hz) using an array of ~20 vertical geophones per test mass
- SEI improvements: lower noise inertial sensors on stage 2, chamber/ pier stiffening, increase feedback BW on stage2, FF from stage0 to stage1, etc.
- ALS w/ 1310 nm phase locked to 1560 via ???





Workshop Conclusion Baseline

Optical Topology

- » Dual recycled FPMI
- » Squeezing injection (> 10 dB) with filter cavity
- » cryogenic silicon mirrors may allow up to several MW in arms

• Optic

- » 120-150 kg Si Mirror (@120 K)
- » Coatings (Epitaxial, Amorphous Si, etc.)
- » Larger beams (~1.5-2x in radius)

Suspension

- New Quad suspension (to accommodate large mirror mass)
- » keep existing HEPI / ISI
- » 2 hot stages
- » 2 lower stages are cold (120K) (fiber + test mass)
- » making single plot with comparison of all schemes

Newtonian

- » ~20-30 sensors per building
- » combination of online FF and offline subtraction

Lasers

- 1550 nm lasers (fiber for the high power stage) LZH
- » 200 (existing) 1000 (future) W lasers ?
- » 1550 looks harder than 1064 so far

Facility Changes

- » NN array requires many vaults/domes
- » ~100 m beam tube for filter cavity
- » Possible modify BSC (4 per IFO) to allow 120K operation

